DATA SHEET

T 8497 EN

TROVIS 3797 Smart Positioner (PROFINET®)





Application

Single-acting or double-acting positioner for attachment to pneumatic control valves. Self-calibrating, automatic adaptation to valve and actuator.

3.6 to 300 mm Valve travel Opening angle 24 to 170°

The positioner ensures a predetermined assignment of the valve position to the input signal. It compares the input signal received from a control system to the travel or rotational angle of the control valve and issues a corresponding output signal pressure (output variable).

Special features

- High air capacity
- Modular design: easy retrofitting or exchange of pneumatic or option modules
- Simple attachment to all common linear and rotary actua-
 - SAMSON direct attachment
 - NAMUR rib
 - Attachment to rod-type yokes according to IEC 60534-6-1
 - Attachment according to VDI/VDE 3847
 - Rotary actuator attachment according to VDI/ VDE 3845
- Non-contact position sensing
- Plain-text display with NAMUR Recommendation NE 107 states and messages on the device
- Integrated diagnostic functions
- Simple one-knob, menu-driven operation
- LCD easy to read in any mounting position thanks to selectable reading direction
- Configurable with a computer over the SSP interface using the TROVIS-VIEW software
- Variable, automatic start-up with four different initialization modes
- Sub (substitution) initialization mode allows the positioner to be started up in case of emergency whilst the plant is running without having to change the valve position.
- All parameters saved in non-volatile EEPROM
- Two-wire system with a small electrical load of 495 Ω

- Adjustable tight-closing function
- Continuous zero monitoring
- Integrated temperature sensor and operating hours count-
- Self-diagnostics, messages as condensed state conforming to NAMUR Recommendation NE 107
- Integrated EXPERTplus diagnostics for control valves (> T 8389-4)
- Pressure sensors to monitor the supply air and signal pres-
- Air capacity adjustable by software



Design and principle of operation

The TROVIS 3797 Electropneumatic Positioner is mounted on pneumatic control valves and used to assign the valve position (controlled variable x) to the control signal (set point w). The positioner compares the electric control signal issued by a control system using PROFINET over APL to the travel or opening angle of the control valve and issues a signal pressure for the pneumatic actuator. The positioner mainly consists of a non-contact travel sensor system (2), pneumatics and the electronics with the microcontroller (4). The output of the standard version is either single or double acting; which means both the Output 138 and Output 238 can provide the output variable and route the signal pressure to the actuator.

The positioner can be configured to meet requirements of an application by adding a maximum of two pneumatic modules (A, B). The pneumatic modules mainly consist of a microcontroller, which operates an i/p converter with downstream spool valve. Depending on the actuator used, an output of the positioner can be sealed to achieve a single-acting function.

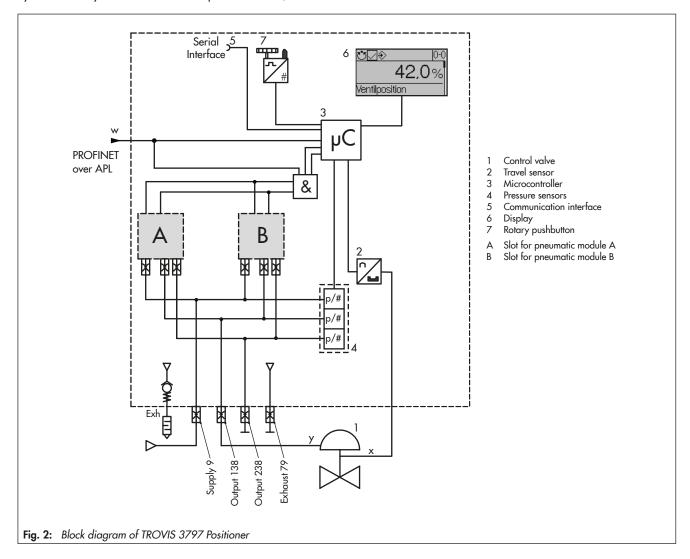
The valve position is transmitted either as an angle of rotation or linear travel to the pick-up lever, from there to the travel sensor (2) and forwarded to the microcontroller (4). The PID algorithm in the microcontroller compares the valve position measured by the travel sensor (2) to the control signal issued by the control system. In case of a set point deviation, the

pneumatic module (A, B) causes the actuator (1) to be either vented or supplied with air. As a result, the closure member of the valve (e.g. plug) is moved to the position determined by the set point.

The pneumatic module is supplied with air. The flow rate of the module's output can be restricted by software.

The positioner is operated by a rotary pushbutton (8) for menu navigation on the plain-text display (7).

The extended EXPERTplus diagnostics are integrated into the positioner. They provide information on the control valve and positioner and generate diagnostic and status messages, which allow faults to be pinpointed quickly.



Technical data · TROVIS 3797 Positioner

Travel									
Adjustable travel for	Direct attachment to Type 3277: Attachment according to IEC 60534-6 (NAMUR): Attachment according to VDI/VDE 3847-1 Attachment according to VDI/VDE 3845 and VDI/VDE 3847-2: 3.6 to 30 mm 5 to 300 mm 24 to 100° (170° 1))								
Ethernet APL									
Standard	10BASE-T1L according to IEEE 802.3cg								
Transmission rate	10 Mbit/s								
Max. connection length	1000 m · Connection at the field switch: spur cable 200 m								
Max. power supply values	17.5 V · 380 mA · 5.32 W								
Connection	Two-wire, reverse polarity protection 2-WISE according to EN 60079-11 and TS IEC 60079-47								
Communication	PROFINET over Ethernet APL								
Local	SAMSON SSP interface and serial interface adapter or SSP over APL (software requirements: TROVIS-VIEW with database module 3797)								
Supply air									
Supply air	2.5 to 10 bar/30 to 150 psi								
Air quality acc. to ISO 8573-1	Max. particle size and density: Class 4 Class 3 Pressure dew point: Class 3 or at least 10 K below the lowest ambient temperature to be expected								
Signal pressure (output)	0 bar up to supply pressure								
Hysteresis	≤0.3 %								
Sensitivity	≤0.1 %, adjustable by software								
Start-up time	After interrupted operation < 300 ms: 100 ms After interrupted operation > 300 ms: ≤2 s								
Transit time	Up to 10000 s separately adjustable for exhaust and supply by software								
Direction of action	Reversible								
Air consumption 2)	≤300 l _n /h with 6 bar supply pressure, depending on module								
Air output capacity (when $\Delta p = 6$	bar)								
Actuator (supply)	$32 \text{ m}_n^3/\text{h}$ with one pneumatic module ($K_{V \max\{20 \text{ °C}\}} = 0.34$)								
	60 m _n ³ /h with two pneumatic modules of the same sort ($K_{V max (20 °C)} = 0.64$)								
Actuator (exhaust)	$37 \text{ m}_n^3/\text{h}$ with one pneumatic module (K _{V max (20 °C)} = 0.40)								
	70 m _n ³ /h with two pneumatic modules of the same sort ($K_{V max (20 {}^{\circ}C)} = 0.75$)								
Environmental conditions and perr	missible temperatures								
Permissible environmental condition	ns according to EN 60721-3								
Storage	1K6 (relative humidity ≤95 %)								
Transport	2K4								
	4K4								
Operation	-40 to $+85$ °C (versions with metal cable glands) Ex version: -40 to 80 °C (with metal cable gland). The limits in the test certificate additionally apply.								
Resistance to vibration									
Vibrations (sinusoidal)	According to DIN EN 60068-2-6: 0.15 mm, 10 to 60 Hz; 20 m/s², 60 to 500 Hz per axis 0.75 mm, 10 to 60 Hz; 100 m/s², 60 to 500 Hz per axis								
Bumps (half sine)	According to DIN EN 60068-2-29: 150 m/s², 6 ms; 4000 bumps per axis								
Noise	According to DIN EN 60068-2-64: 10 to 200 Hz: 1 (m/s²)²/Hz 200 to 500 Hz: 0.3 (m/s²)²/Hz 4 h/axis								
Recommended continuous duty	≤20 m/s²								

Influences								
Temperature	≤0.15 %/10 K							
Supply air	None							
Requirements								
EMC	Complying with EN 61000-6-2, EN 61000-6-3, EN 61326-1 and NAMUR Recommendation NE 21							
Degree of protection Conformity Electrical connections Cable glands Max. four, M20x1.5 Terminals Complying with EN 61000-6-2, EN 61000-6-3, EN 61326-1 and NAMOR Recommendation NE 21 Degree of protection CE · [H] Electrical connections Cable glands Screw terminals for 0.2 to 2.5 mm² wire cross-section								
Conformity C € · [∏[
Electrical connections								
Cable glands	Max. four, M20x1.5							
Explosion protection								
	Refer to Table 3							
Materials								
Window	Makrolon® 2807							
Cable glands Nickel-plated brass, stainless steel 1.4305								
Other external parts Stainless steel 1.4571 and 1.4404 (316 L)								
Weight								
Refer to Table 3 Materials Housing and cover Die-cast aluminum EN AC-AlSi12 (Fe) (EN AC-44300) acc. to DIN EN 1706, chromate and powder coating Mindow Makrolon® 2807 Cable glands Nickel-plated brass, stainless steel 1.4305 Other external parts Stainless steel 1.4571 and 1.4404 (316 L)								

¹⁾ On request

Table 1: Pressure sensors

Pressure sensors	
Pressure range	0 to 10 bar

Table 2: Summary of explosion protection certificates for TROVIS 3797 Positioner

TROVIS 3797	Certification		Type of protection
110	ATEX	Number	II 2G Ex ia IIC T4 Gb
-110	AIEX	Date	II ZG EX Id IIC 14 Gb
111	IECE	Number	Ex ia IIC T4 Gb
-111	IECEx	Date	EX Id IIC 14 Gb

 $^{^{2)}}$ Based on temperature range -40 to +80 $^{\circ}$ C

Mounting the positioner

The positioner can be attached directly to the Type 3277 Actuator (240 to 750 cm²) over a connection block. In actuators with "actuator stem extends" fail-safe action, the signal pressure is routed over an internal hole in the actuator yoke to the actuator. In actuators with "actuator stem retracts" fail-safe action, the signal pressure is routed to the actuator over ready-made external piping.

Using the appropriate bracket, the positioner can also be attached according to IEC 60534-6-1 (NAMUR recommendation). The positioner can be mounted on either side of the control valve.

A pair of universal brackets is used for the attachment to Type 3278 Rotary Actuators or other rotary actuators according to VDI/VDE 3845. The rotary motion of the actuator is transferred to the positioner over a coupling wheel with travel indication.

A special version of the positioner allows it to be attached according to VDI/VDE 3847. This type of attachment allows the positioner to be replaced quickly while the process is running by blocking the air in the actuator. The positioner can be attached directly to the Type 3277 Actuator using an adapter bracket or adapter block. Alternatively, it can be attached to the NAMUR rib of a control valve using an additional NAMUR connection block.

Version

The TROVIS 3797 Electropneumatic Positioner can be used as a single or double-acting positioner, depending on the combination of the available pneumatic modules.

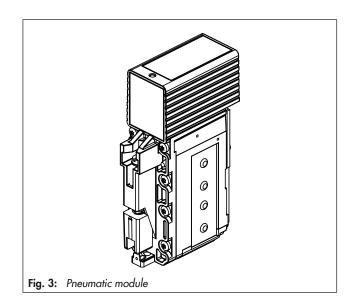
 TROVIS 3797 · Electropneumatic positioner for control valves, PROFINET® communication, on-site operation, local communication with SSP interface, EXPERTplus diagnostics, pressure sensors to monitor the supply air and signal pressure

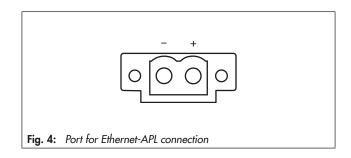
Table 3: Available pneumatic modules

Article code	Function
P3799-0000	Dummy module (seals the slot connections and must be used when only one pneumatic module is installed)
P3799-0001	Output 138 and Output 238 module (single and double acting)

Electrical connection

The positioner is powered over the Ethernet-APL connection (see Fig. 4). No other current or voltage source is required.





Operation

The positioner is operated using one proven, user-friendly rotary pushbutton: the various menu levels, parameters and values are selected by turning the button. By pressing the button, the required setting is activated. All parameters can be checked and changed on site.

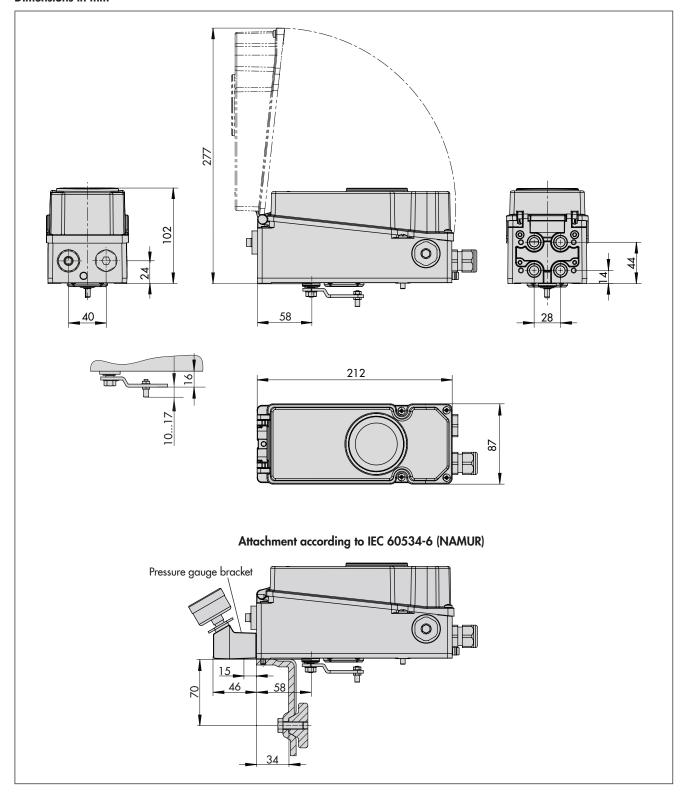
All values are displayed on the plain-text display. The reading direction of the display can be rotated by 180°.

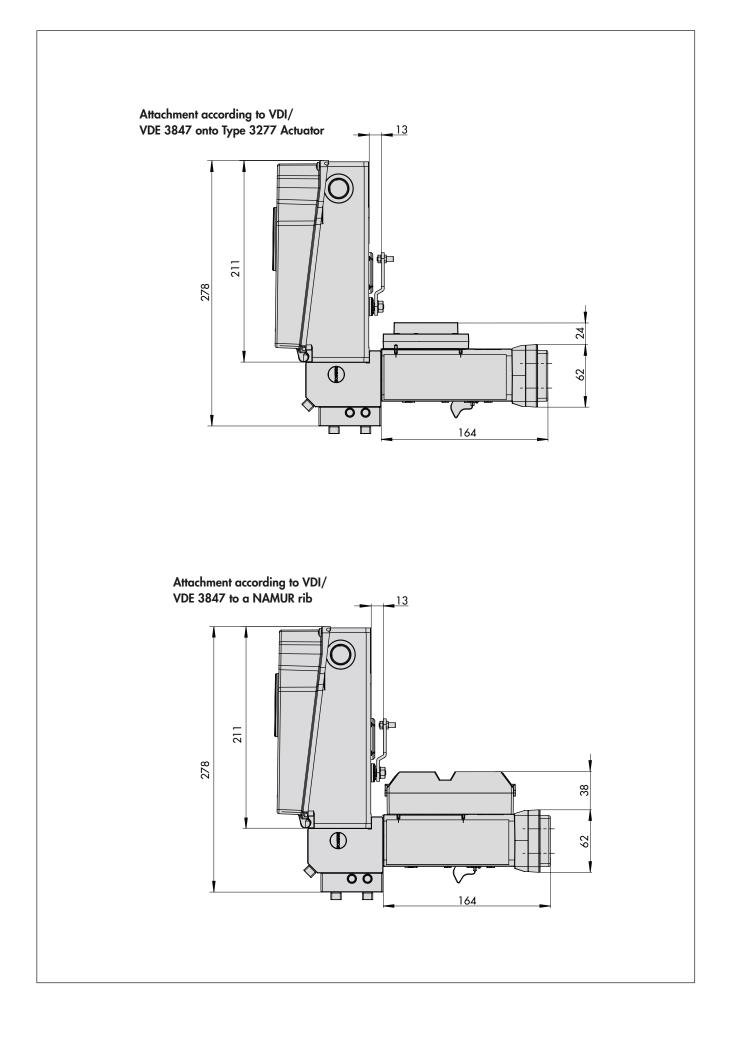
The initialization key activates initialization which is started according to the ready adjusted parameters (autotune). After initialization is completed, the positioner immediately starts closed-loop operation.

To configure the positioner with SAMSON's TROVIS-VIEW software, the positioner is equipped with an additional digital interface to be connected to the USB interface of a computer using an adapter.

Additionally, all parameters of the TROVIS 3797 Positioner can be accessed using PROFINET® communication.

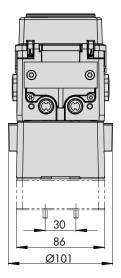
Dimensions in mm

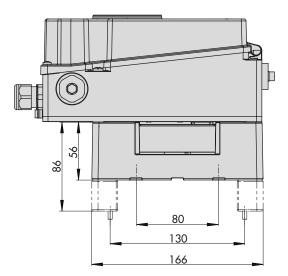




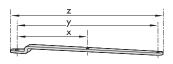
Attachment to rotary actuators according to VDI/VDE 3845

Fixing level 1, AA1 to AA4 size



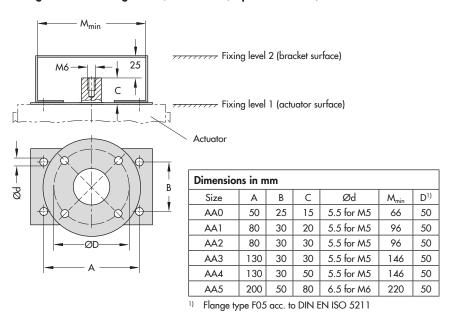


Lever

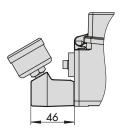


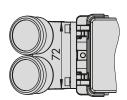
Lever	х	у	z
M	25 mm	50 mm	66 mm
L	70 mm	100 mm	116 mm
XL	100 mm	200 mm	216 mm
XXL	200 mm	300 mm	316 mm

Fixing levels according to VDI/VDE 3845 (September 2010)

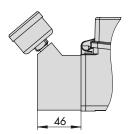


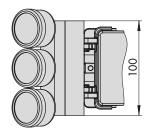
Pressure gauge bracket, two pressure gauges



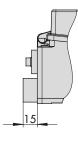


Pressure gauge bracket, three pressure gauges





Connecting plate



Article code

Positioner	TROVIS 3797- x	×	X	0	х	Х	0	0	0	0 2	2] () () () 1	0	х	0	0	0	0	9 '	9 '	9	9
With LCD, autotune, PROFINET® co	ommunication																							Γ	
Explosion protection																									
Without	C	0	0)																					
ATEX II 2G Ex ia IIC T4 G	1	1	0)																					
IECEx Ex ia IIC T4 Gb	1	1	1																						
Pneumatics																									
Single/double acting, k _{VS} 0.35					0	1																		Г	
Single/double acting, k _{VS} 0.7					0	2	2																		
Single acting, $2x$ independent, k_{VS}	0.35				0	3	}																		
Pressure sensors																									
Standard (Supply 9, Output 138, C	Dutput 238)									2	2														
Electrical connection																									
M20x1.5 (1x cable gland, 3x blan	king plugs)										1	1													
Housing material																									
Aluminum (standard)												()												
Special applications																									Ī
Without													()											
Additional certification																									
Without														()										
Permissible ambient temperature																									
–40 to +85 $^{\circ}$ C (with metal cable gl	and) 1)														1										
Display text in different languages																									
Standard (English, German, French	n)																0								
Special version																									
Without																			0						
Hardware version																									
1.00.00										(0											9	9		
1.00.01										(0											9	3	L	
Firmware version																									
1.00.xx										(0											9	3	9	9

 $^{^{1)}}$ $\,$ A different temperature applies to the explosion-protected version: –40 to +80 $^{\circ}\text{C}$